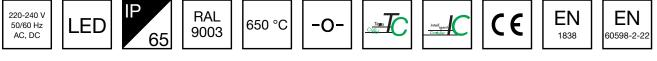
SOLID LINE MIDBAY HIGHOUTPUT EMERGENCY LIGHT TWT4351WKH





Addressable 230 V centrally supplied emergency light for escape routes

Solid Line Midbay Highoutput is developed for escape route emergency lighting.

High enclosure class (IP65) ensures that the luminaire is completely dust proof and water proof.

Solid Zone Lowbay is suitable for example for industrial premises and parking halls. Escap and centrally supplied luminaires are also suitable for outdoor use. The Solid luminaire uses long lasting leds as its light source.

Special attention has been paid to the design, for easy installation.

We reserve the rights to make modifications without notice. Copyright © 2024 Teknoware. All rights reserved. Date: January 12, 2024 | Source: www.teknoware.com/en/solid-line-midbay-highoutput-emergency-light-twt4351wkh



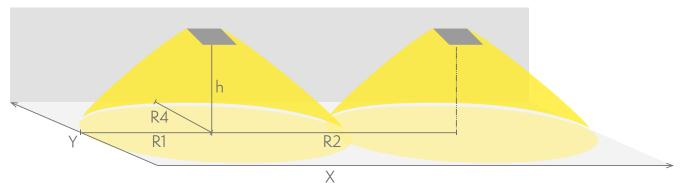
| Product Code | TWT4351WKH |
|-------------------------------------|---------------------------------------|
| Feature | Intelligent Controller, Tapsa Control |
| Mounting (standard) | surface |
| GTIN Code | 06438045029207 |
| ETIM Product Class | EC001957 |
| Length | 371 mm |
| Width | 181 mm |
| Height | 57 mm |
| Weight | 1,1 kg |
| Max Input Power VA | 14 VA |
| Max Input Power W | 8,5 W |
| Nominal Supply Voltage | 220-240 V, 50/60 Hz AC, DC |
| Protection Class | |
| IP Class | IP65 |
| Temperature Range Min - Max | -30+50 °C |
| Glow Wire Test of Plastic Materials | 650 °C |
| Light Source | LED |
| Body Material | plastic |
| Colour | RAL9003 |
| Electrical Installation | 2/3 x 2,5 mm ² |
| Luminous Flux | 440 lm |

Emergency lighting for escape routes (ceiling mounting)

Table of 1 lux for escape routes in the middle line according to the norm EN 1838. Level of measurement 0,02 m, measurement result with battery operation.

We reserve the rights to make modifications without notice. Copyright © 2024 Teknoware. All rights reserved. Date: January 12, 2024 | Source: www.teknoware.com/en/solid-line-midbay-highoutput-emergency-light-twt4351wkh





R1 distance from wall (X axis) R2 installation distance between lights (X axis) R4 distance from wall (Y axis) TWT4351WKH

| Mounting height (m) | Below the light lux | R1 (m) | R2 (m) | R4 (m) |
|---------------------|---------------------|--------|--------|--------|
| | | 1 lux | 1 lux | 1 lux |
| 3 | 59 | 5,5 | 14 | 1 |
| 4 | 33 | 6 | 16 | 1 |
| 6 | 15 | 7 | 20 | 1 |
| 8 | 9 | 8 | 20 | 1 |
| 10 | 6 | 9 | 21 | 1 |
| 12 | 4 | 10 | 22 | 1 |
| 14 | 2,5 | 9,5 | 20 | 1 |
| 16 | 1,5 | 8,5 | 18 | 1 |

OPTIONAL ACCESSORIES:

OPTIONAL MOUNTING ACCESSORIES FOR EMERGENCY EXIT LIGHTS



| Product Code | Product Name | Compatible Product Groups |
|--------------|--|--|
| TWT3006 | Solid Suspension Bracket TWT3006 | Solid Exit 2 Emergency Exit Lights, Solid: Line Lowbay Emergency Lights, Solid: Line Midbay Emergency Lights, Solid: Zone Lowbay Emergency Llghts, Solid: Zone Midbay Emergency Lights |
| TWT3001 | Solid Recess Mounting Frame TWT3001 | Solid Exit Emergency Exit Lights, Solid Exit 2 Emergency Exit Lights, Solid: Line Lowbay Emergency Lights, Solid: Line Midbay Emergency Lights, Solid: Zone Lowbay Emergency Lights, Solid: Zone Midbay Emergency Lights |
| TWT3002 | Solid Wall bracket TWT3002 | Solid Exit Emergency Exit Lights, Solid Exit 2 Emergency Exit Lights, Solid: Line Lowbay Emergency Lights, Solid: Line Midbay Emergency Lights, Solid: Zone Lowbay Emergency Lights, Solid: Zone Midbay Emergency Lights |

We reserve the rights to make modifications without notice. Copyright © 2024 Teknoware. All rights reserved. Date: January 12, 2024 | Source: www.teknoware.com/en/solid-line-midbay-highoutput-emergency-light-twt4351wkh



| Product Code | Product Name | Compatible Product Groups |
|--------------|----------------------------------|--|
| TWT3003 | Solid Flag bracket TWT3003 | Solid Exit Emergency Exit Lights, Solid Exit 2 Emergency Exit Lights, Solid: Line Lowbay Emergency Lights, Solid: Line Midbay Emergency Lights, Solid: Zone Lowbay Emergency LIghts, Solid: Zone Midbay Emergency Lights |
| TWT3004 | Solid Ceiling bracket TWT3004 | Solid Exit Emergency Exit Lights, Solid Exit 2 Emergency Exit Lights, Solid: Line Lowbay Emergency Lights, Solid: Line Midbay Emergency Lights, Solid: Zone Lowbay Emergency Lights, Solid: Zone Midbay Emergency Lights |

OTHER ACCESSORIES FOR EMERGENCY EXIT LIGHTS

| Product Code | Product Name | Compatible Product Groups |
|--------------|-------------------|---|
| TWT3007 | Solid lid TWT3007 | Solid: Line Lowbay Emergency Lights, Solid: Line Midbay Emergency Lights, Solid: Zone Lowbay Emergency LIghts, Solid: Zone Midbay Emergency Lights |

COMPATIBLE PRODUCTS:

OPTIONAL MOUNTING ACCESSORIES FOR EMERGENCY EXIT LIGHTS



| Product Code | Product Name | Compatible Product Groups |
|--------------|--|--|
| TWT3006 | Solid Suspension Bracket TWT3006 | Solid Exit 2 Emergency Exit Lights, Solid: Line Lowbay Emergency Lights, Solid: Line Midbay Emergency Lights, Solid: Zone Lowbay Emergency Llghts, Solid: Zone Midbay Emergency Lights |
| TWT3001 | Solid Recess Mounting Frame TWT3001 | Solid Exit Emergency Exit Lights, Solid Exit 2 Emergency Exit Lights, Solid: Line Lowbay Emergency Lights, Solid: Line Midbay Emergency Lights, Solid: Zone Lowbay Emergency Lights, Solid: Zone Midbay Emergency Lights |
| TWT3002 | Solid Wall bracket TWT3002 | Solid Exit Emergency Exit Lights, Solid Exit 2 Emergency Exit Lights, Solid: Line Lowbay Emergency Lights, Solid: Line Midbay Emergency Lights, Solid: Zone Lowbay Emergency Lights, Solid: Zone Midbay Emergency Lights |
| TWT3003 | Solid Flag bracket TWT3003 | Solid Exit Emergency Exit Lights, Solid Exit 2 Emergency Exit Lights, Solid: Line Lowbay Emergency Lights, Solid: Line Midbay Emergency Lights, Solid: Zone Lowbay Emergency LIghts, Solid: Zone Midbay Emergency Lights |
| TWT3004 | Solid Ceiling bracket TWT3004 | Solid Exit Emergency Exit Lights, Solid Exit 2 Emergency Exit Lights, Solid: Line Lowbay Emergency Lights, Solid: Line Midbay Emergency Lights, Solid: Zone Lowbay Emergency Lights, Solid: Zone Midbay Emergency Lights |

OTHER ACCESSORIES FOR EMERGENCY EXIT LIGHTS

We reserve the rights to make modifications without notice. Copyright © 2024 Teknoware. All rights reserved. Date: January 12, 2024 | Source: www.teknoware.com/en/solid-line-midbay-highoutput-emergency-light-twt4351wkh



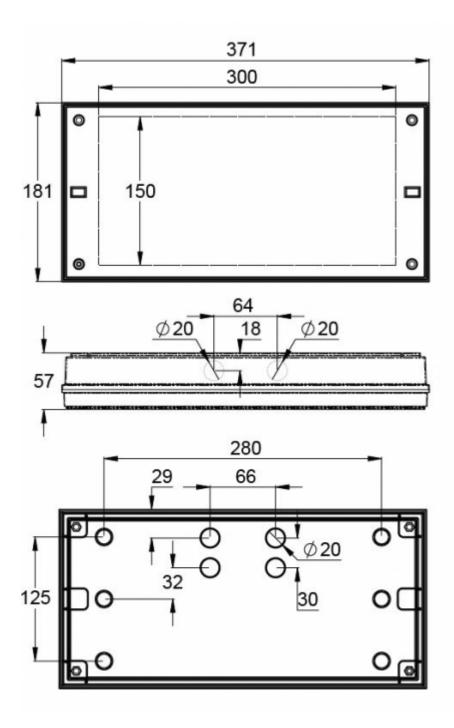
| Product Code | Product Name | Compatible Product Groups |
|--------------|--------------|---------------------------|
| | | |

TWT3007 Solid lid TWT3007

Solid: Line Lowbay Emergency Lights, Solid: Line Midbay Emergency Lights, Solid: Zone Lowbay Emergency Lights, Solid: Zone Midbay Emergency Lights

We reserve the rights to make modifications without notice. Copyright © 2024 Teknoware. All rights reserved. Date: January 12, 2024 | Source: www.teknoware.com/en/solid-line-midbay-highoutput-emergency-light-twt4351wkh





We reserve the rights to make modifications without notice. Copyright © 2024 Teknoware. All rights reserved. Date: January 12, 2024 | Source: www.teknoware.com/en/solid-line-midbay-highoutput-emergency-light-twt4351wkh

